

FITTING INSTRUTION FOR BUSHMASTER BULL BAR FOR GU PATROL Y61



Read the installation instructions carefully to avoid damaging the vehicle or the competitive bar!!!

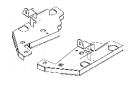


(Please check the accessories are complete)

BULL BARS & ACCESSORIES



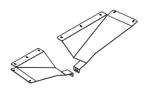
1x BULL BAR



2x BRACKET



1x BOTTOM GUARD PLATE



2x BOTH SIDE GUARD PLATE

LIGHTS & OTHER ACCESSORIES







2x LAMP CASE

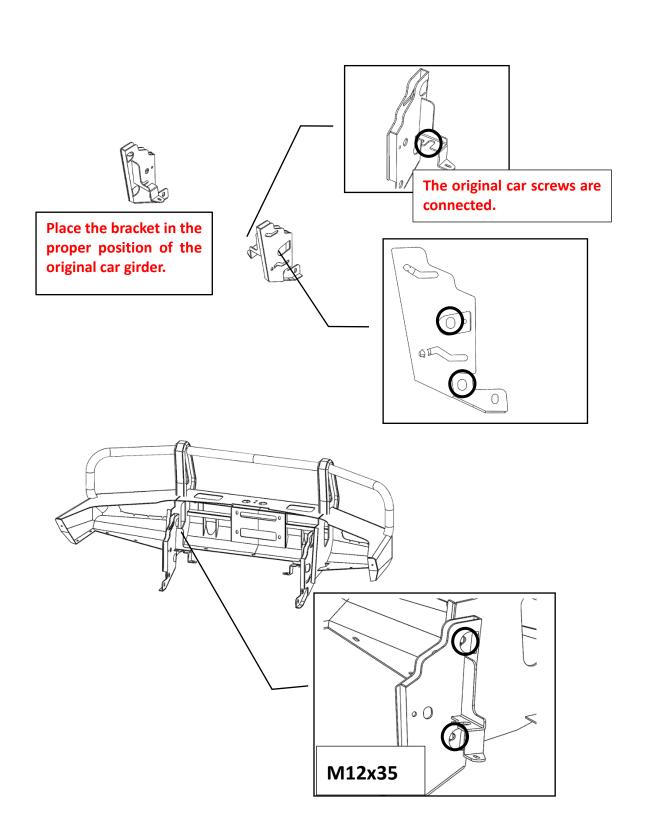
2x HEADLIGHTS

2x LIGHT STAND



2x LED LAMP

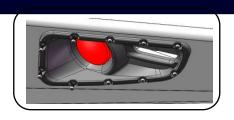







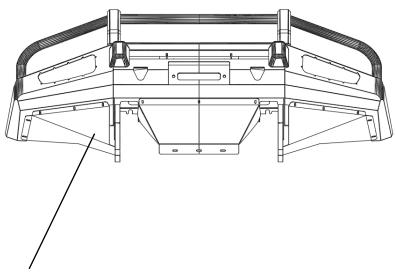
1300 3075 43 Sales www.

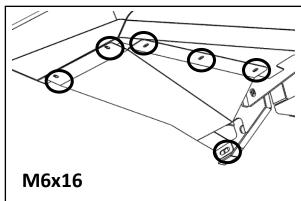
Sales@armorman4x4.com.au www.armorman4x4.com.au

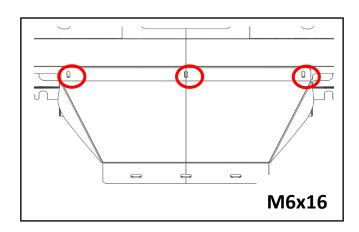















2. DO THE WIRING BASED ON BELLOW **WIRING DIAGRAM**





1300 3075 43

Sales@armorman4x4.com.au www.armorman4x4.com.au



3. FITTING FOG LIGHTS

Use the supplied left and right brackets for fitting the fog

Make sure the Fog light to be centered and the **ARMORMAN**

Writing faced up









